# PRODUCT ID: 32379

Outdoor Blank-out LED Direct-view Sign

#### MODEL

TCL1026DRR-135DS/120-277VAC



#### **DIMENSIONS**

10" H x 26" W x 5.5" D (est. 16.189 lbs)

## **CLASS**

CLASS: TCL Series

Control Method: Switch (not included) or external relay.

## **CONSTRUCTION**

Back Construction: 0.050" Lift-n-Shift Back

Cabinet: Corrosion resistant, extruded aluminum frame. 5.5" deep, mitered

Face Material: 1/8" impact resistant, smoke-tinted polycarbonate (5109)

Faces: Double Faced Sign Finish: Duranodic Bronze Mounting Channel: None

## **ELECTRICAL**

Flashing: Not Included Input Voltage: 120-277 VAC

Photodimming: None
UL/cUL Listed: Listed for wet locations

#### **MESSAGE**

Illumination: Super bright direct view LEDs. Message blanks out when off. Sign Messages: See message table below

<b>MESSAGE</b>		LED/COLOR	HEIGHT	AMPS
	FULL	Red Wide Angle LED	7.0"	0.108-0.047
	FULL	Red Wide Angle LED	7.0"	0.108-0.047

NOTE: Above messages are independently controlled.

#### Signal-Tech

4985 Pittsburgh Ave. Erie, PA 16509 Phone: (877) 547-9900

Fax: (814) 835-2300


Email: sales@signal-tech.com Website: www.signal-tech.com




# **Product View**


NOTE: Sign image may not exactly represent the finished product. For illustration purposes only.


## Side A





Side B





Frame Detail